# Why Does the Poor Glycemic Control Among Type 2 Diabete Mellitus Patients Remain High in Southeast Asia?

by Dita Maria Virginia

Submission date: 22-Jan-2024 03:32PM (UTC+0700) Submission ID: 2275757261 File name: 6214-24904-1-PB.pdf (561.25K) Word count: 5263 Character count: 29164



p-ISSN 1693-5683; e-ISSN 2527-7146

(c) (i)

**Review Article** 

Vol. 20, No. 2, November 2023, pp. 201-209

### Why Does the Poor Glycemic Control Among Type 2 Diabetes Mellitus Patients Remain High in Southeast Asia?

#### Maria Lisa Nova<sup>1,2</sup>, Dita Maria Virginia<sup>,2</sup>

<sup>1</sup><mark>412</mark> tek Sinar Farma, Jalan Wonosari-Bejiharjo,Gunungsari, Bejiharjo, Karangmojo, Gunungkidul, Yogyakarta, Indonesia

<sup>2</sup>Faculty of Pharmacy Sanata Dharma University, Campus III Paingan, Maguwoharjo, Depok, Sleman Yogyakarta 55282, Indonesia

oi) https:/	/doi.org/10.24071/	<u>jpsc.006214</u>
-------------	--------------------	--------------------

J. Pharm. Sci. Community, 2023, 20(2), 201-209

Article Info 19	ABSTRACT 32
Received: 11-04- <mark>2023</mark> Revised: 12-06-2023 Accepted: 26- <mark>06-2023</mark>	Presently, as well, 55% of the world's diabetic population is Asian, with an estimate 7230 million. The International Diabetes Federation (IDF) shows that the number of people with diabetes in the Southeast Asia (SEA) Region is 16.8% of all people with diabetes worldwide. To
*Corresponding author: Dita Maria Virginia email: virginia@usd.ac.id Keywords: HbA1c; Fasting plasma glucose; Poor glycemic control; Type 2 diabetes mellitus; Southeast Asia	manage a patient's blood glucose level, consider minimizing the worst effects of diabetes mellitus. <sup>40</sup> cemic control using HbA1c levels is one of the important factors in the risk of diabetes that is associated with complications and mortality. A PubMed and Google Scholar databases were searched using the following: We only screen <sup>44</sup> original-type articles for relevance and considered them further. Type 2 diabetes mellitus patients in Southeast Asia mostly experience 9 ncontrolled blood glucose. More than 50% of research subjects show poor glycemic control. The influencing factors of poor glycemic control in Southeast Asia were age, BMI, hypertension, smoking activity, education, physical activity, and dyslipidemia. The awareness of glycemic control must be improved in type 2 diabetes mellitus patients.

#### INTRODUCTION

Presently, about 230 million Asians have hyperglycemia, which accounts for generally 55% of the world's diabetic people. Two Asian countries, China (aroun 18, 10 million) and India (around 69.2 million), have the largest number of patients with diabetes in the world. Three other Asian countries, Indonesia, Japan, 26 Bangladesh, are also ranked among the countries with the largest number of patients with h20 rglycemia worldwide (Yang et al., 2019). The International Diabetes Federation (IDF) Diabetes Atlas shows that the number of individuals with diabetes in the Southeast Asia SEA Region is 16.8% of people with diabetes worl 4/ide (Atlas Diabetes, 2021).

Complications such as cardiovascular disease, neuropathy, nephropathy, and retinopathy are major problems of long-term diabetes. The life-threatening issue could happen as a consequence of impairment in various organs and can lead to those complications (Afroz et al., 2019). Uncontrolled diabetes is linked with mortality from cardiovascular dise<sup>30</sup>. Glycemic control is a very crucial target in the treatment of people with type 2 diabetes mellitus. It persists as the most important therapeutic goal for the anticipation of organ impairment, and more complications occur from diabetes (Yosef et al., 2021).

It is crucial to keep a patient's blood glucose level within the standard or close to the standard range to reduce the burden of diabetes mellitus (Yosef et al., 2021). Glycemic control, measured by hemoglobin A1c (HbA1c), is a contributing factor for diabetes mellitus-related complications and loss of life. Patterns with regularly high HbA1c in the long term are linked with an elevated risk of complications and high mortality rates (Luo et al., 2017).

The privilege of using HbA1c rather than plasma glucose is generally known, as is the potentiality of HbA1c to give a diagnosis of glucose levels over several months. Recently, the American Diabetes Association's (ADA)

#### **Review Article**

Journal of Pharmaceutical Sciences and Community Why does the poor glycemic control ...

recommendation that hemoglobin A1c (HbA1c) levels be 6.5% (47.5 mmol/mol) has been included as one of the diagnostic standards for diabetes. The consequences of being diagnosed this w 13 re that you do not have to abstain from food. Diabetes is diagnosed at an HbA1C of greater than or equal to 6.5% (American Diabetes Associa 7n, 2021).

This review aimed to assess 23 prevalence and factors contributing to poor glycemic control in type 2 diabetes mellitus patients in Southeast Asia.

#### METHODS

#### Data sources and searching strategy

Following the PRISMA guideline, PubMed, Medline, and Google Scholar were utilized for relatable articles. Databases were searched using the following keywords: HbA1c, fa ang blood glucose, fasting plasma glucose, poor glycemic control, type 2 diabetes mellitus, and Southeast Asia, Indonesia, Singapore, Malaysia, Brunei Darussalam, Thailand, Vietnam, the Philippines, Myanmar, Cambodia, and Laos. We only screened original-type articles for relevance and considered them further. The last surveillance was performed on December 31, 2022.

## Data extraction, quality assessment, and report

Inclusion criteria of articles that were observational research, including cohort, crosssectional, case control, and case-report research Additionally, we included the studies that provide information related to this topic in full text. Only articles published between 2017 and 2022 are included in this review. The editorial letter or viewpoint and non-English articles were excluded. Studies considered focused on poor glycemic control and its causes.

The selected articles were screened again to identify relevant articles related to our topics. We eliminated duplicated articles. Two investigat 25 independently reviewed articles, including titles, abstracts, and full-text articles, using inclusio 28 and exclusion criteria. We appraised the articles using the Joanna Briggs Institute (JBI) Critical Appraisal Tools (Briggs, 2017). Disagreements were resolved through discussion. The studies were screened for reporting the prevalence of poor glycemic control and factors contributing to it in the SEA region. We conducted the PRISMA checklist and flowchart diagram to report on the articles reviewed.

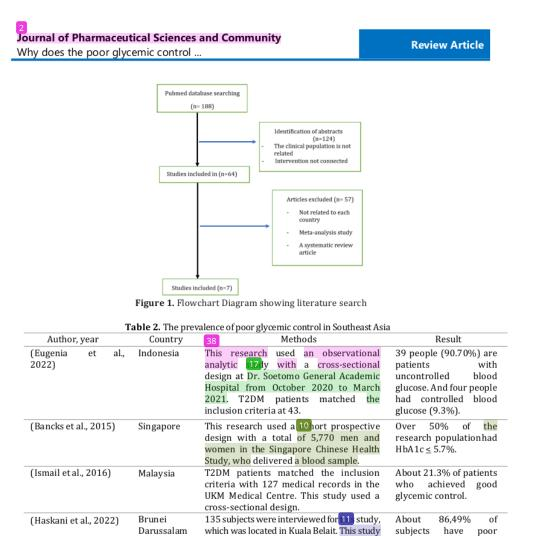
#### RESULTS

#### Identification of abstracts

From the 188 articles found in the search through PubMed, we screened the abstracts that related to the topic from each country: Indonesia = 7, Singapore = 16, Malaysia = 16, Brunei Darussalam = 0, Thailand = 14, Vietnam = 6, Philippines =4, Myanmar = 0, Cambodia = 0, and Laos = 0. Total = 64. For Myanmar and Cambodia, we searched thoroughly on Google Scholar for articles related to the topic because these two countries have zero entries in PubMed. Exclusion of studies that are not related to each country, meta-analysis, and systematic review articles Seven final articles were chosen from a pool of 64 publications.

Table 1. Articles found in searches		
Keyword	Number of original articles	
(using Country)	(since 2017-2022)	
Indonesia	20	
Singapore	39	
Malaysia	52	
Brunei	-	
Darussalam		
Thailand	46	
Vietnam	12	
Philippines	15	
Myanmar	1	
Cambodia	2	
Laos	1	
TOTAL	188	

#### Nova and Virginia



(110310111 cc uli, 2022)		Brunei Darussalam	135 subjects were interviewed for 115 study, which was located in Kuala Belait. This study used a cross-sectional design.	About 86,49% of subjects have poor glycemic control.	
(Puangpet 2022)	et	al.,	Thailand	The total number of participants is about 488. T2DM subjects aged > 35 years from 25 central health care in Samutsakhon, Thailand, were managed from February 2018 to March 2019. And this study following method with a cross-sectional study design.	41% of females and44% of males have good glycemic control, as defined by HbA1C < 7%.
(Thuy et al., 2021)			Vietnam	There are 189 patients who agreed to be participan 21 n this study. This study was managed in October 2019 among diabetes patients at a hospital in Hanoi, Vietnam. This research design is an observational, retrospective, longitudinal cohort survey.	having HbA1c < 7.0%.
(Vonglokham 2019)	, et	al.,	Laos	The total sample used in this study is 2492 individuals aged 18–64 years. This study used a cross-sectional design.	

Note: The table above shows that patients with type 2 diabetes m<sup>1</sup> itus in Southeast Asia mostly experience uncontrolled blood glucose. More than 50% of research subjects show poor glycemic control in patients with type 2 diabetes mellitus, such as in Indonesia at 90%, Malaysia at 78%, and Laos at 73.6%.

Nova and Virginia

**Review Article** 

### Journal of Pharmaceutical Sciences and Community

Why does the poor glycemic control ...

Table 3. Factor	ors contril	buted in e	ach country
-----------------	-------------	------------	-------------

Country	Factors	
Indonesia	Gender, education levels, age, diabetes duration, hypertension, dyslipidemia, obesity, and smoking activity	
Singapore	Age, female, race, education, smoking status, alcoholic drinks/week, physicalactivity,	
Malaysia	Age, gender, ethnicity, educational level, marital status, and occupation	
Brunei Darussalam	Age, gender, race, education level, occupation, family history, duration since diagnosis with T2DM, participants' antidiabetic therapy	
Thailand	Age, duration of disease (years), BMI, underlying diseases (hypertension, dyslipidemia, ischemic heart, stroke, gout), lifestyle, family history of CVD	
Vietnam	Gender, living location, education, age, hypertension, dyslipidemia, diabetic medication, period of diabetes, number of comorbidities, polypharmacy, DMI, start HbA1C level, last	
Laos	Age, sex, education, employment status, marital status, residence, BMI, central obesity, nutritional food, physical activity, current tobacco use, and alcohol drinking	

Table 4. Factors contributed to uncontrolled blood glucose

No	Factor	Description
1.	Gender	There is no significant difference between genders in controlled glucose levels in all
2.	Age	There are statistically significant differences between the two namely Singapore and Laos. Within the sample quantity of Singapore, there are 5770 samples, and in Laos, there are 2492 samples.
3.	Education	There are statistically significant differences in the 3 countries in Asean, namely Singapore, Malaysia, and Brunai Darussalam. Within Singapore has 5770 samples, Malaysia 127 samples, and Brunai 135 samples.
4.	Diabetic duration	There are statistically significant differences in one country in Asean, namely Thailand, with 488 samples.
5.	Familyhistory	There is no significant difference between family history and controlled
6.	Hypertension	There are statistically significant differences between the two countries in Asean, namely Singapore and Laos. The sample quantity in Singapore is 5770, and in Laos 46 re are 2492 samples.
7.	Dyslipidemia	There are statistically significant differences in one country in Asean, namely Laos, 8 th 2492 samples.
8.	Smoking activity	There are statistically significant differences between the two countries in Asean, 6 mely Singapore with 5770 samples and Thailand with 488 samples.
9.	BMI	There are statistically significant differences between the two countries in Asean, namely Singapore and Laos, which is that each country has 5770 samples for Singapore and 2492 samples for Laos.
10.	Physical activity	There are statistically significant differences in one country in Asean, namely Laos, with 2492 samples.

#### DISCUSSION

The ADA guidelines advise treatment to advance with an extra drug if monotherapy does not reach the Hb.8 c goal's level after three months. The sort of third-line treatment involves insulin initiation or a triple v14 ty of oral diabetic drugs. (Ji et al., 2021). The American Association of Clinical Endo 8 nology (AACE) treatment guidelines suggest that patients with an HbA1c level of 7.5% or higher ( $\geq$ 59 mmol/mol) should initiate a sequence of metformin and diabetic drugs (Garber et al., 2020). Even though intensive glycemic control has been the principal target for the therapy of diabetic patients for several years, research indicates that reaching an HbA1c < 7% is not associated with cardiac and vascular advantage.

Nova and Virginia

The primary target of medication for diabetes melli4s is a near-normal blood glucose level.

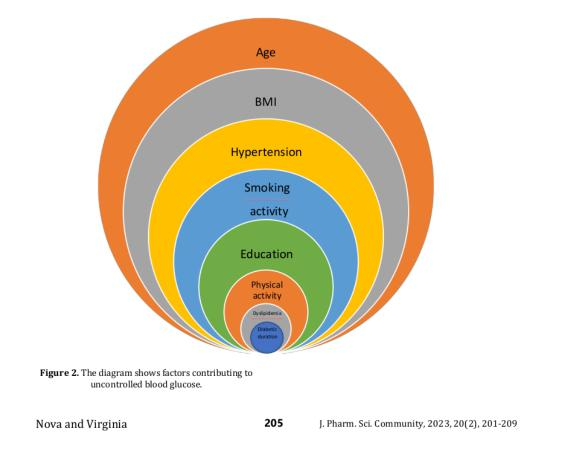
Poor glycemic control is one of the major for macro- and microvascular risks complications. And all these complications can lead to higher morbidity and mortality related to diabetes mellitus (Roy and Jha, 2022). Accordingly, moving the goal of DM prescription to lower the risk of enlarge hyperglycemia complications compared with lower glucose levels And HbA1c levels need to be explained with awareness in patients who habitually experience comorbidities. The situation is related to mistakenly enlarged HbA1c levels such as anemia (iron, B12, and folic acid deficiency), chronic kidney disease, or functional asplenia (Kaiafa et al., 2021).

The results of the research show poor glycemic control in patients with type 2 diabetes mellitus in Southeast Asia: Indonesia, 90%, Singapore, over 50%, Malaysia, 78%, Brunei Darussalam, 75%, Thailand, 59%, Vietnam, 64%, and Laos, 74%. The factors found to influence good glycemic control in the study review were age, BMI, hypertension, smoking activity, education, physical activity, dyslipidemia, and diabetic duration.

#### Age

Diabetes mellitus is correlated with increased biological age. The increase in age is along an ordered line in settings with glucose consumption disregarding the pathophysiological system. So there is a strong connection between HbA1c and the age proportion, the major factor in glucose control (Bahour et al., 2022). Some studies described glycemic control as better among the older age groups than the young and middle age groups. There is evidence that information about diabetes is more common among older people (Shamshirgaran et al., 2017). This research also shows that older people are more aware of their diabetes condition. The older group was taking medication more often than the younger ones (Vonglokham et al., 201 27

A younger age at diagnosis of diabetes is associated with a seriously lower risk of incident 45 norbid outcomes. Patients who diagnose diabetes at 50–59 years of age or younger are crucially more at risk of heart disease than patients who diagnose diabetes melitus at 70 years of age or older (Cigolle et al., 2022).



#### Journal of Pharmaceutical Sciences and Community Why does the poor glycemic control ...

#### BMI

Overweight is the major risk factor for diabetes mc7 tus type 2 development (Chen et al., 2018). Type 2 diabetes and obesity are associated with resistance to insulin. Most individuals with a high BMI are insulin resistant, which means pancreatic  $\beta$ -cells make adequate numbers of insulin that are resistant to overcoming insulin level cutting under normal circumstances to maintain normal glucose (Al-Goblan et al., 2014). In fact, increased bo[22]fat mass is connected with decreased fasting blood glucose and insulin levels, higher oral glucose tolerance and insulin sensitivity, and an increased possibility of type 2 diabetes mellitus (Klein et al., 2022).

Besides that, the doctors will prescribe antidiabetic medicine to normal-weight patients. This can make the medicine ineffective at controlling blood glucose levels if the patient is overweight or obese (Deng et al., 2019). Treatments that decrease obesity's rate in people with diabetes mellitus type 2 could improve health outcomes (Boye et al., 2021).

#### Hypertension

Chronic hyperglycemia plays a major role in the induction of vascular problems in diabetes and demands som 41 mechanisms as well as increased forming of advanced glycation end products (AGEs) and triggering oxidative stress and swelling 15 ls. Hypertension is a major risk component for diabetes-associated vascular complications because hypertension is identified by vascular dysfunction (Petrie et al., 2018). Diabetes mellitus may once contribute to high blood pressure by enlarge renal sodium holding. This situation may cause a further increase in insulin resistance, producing a chain reaction that may lead to the enlargement of hypertension and diabetes. In addition, aversion of insulin is also related to a lower vasodilation response to insulin in substance and an enlarged vasoconstrictor acknowledgment to several vasopressors, which, on the whole, results in a higher systolic blood pressure (Yan et al., 2016).

#### Smoking activity

The body's cells could be dysfunctional because of the chemals in cigarettes. Cigarettes's substance can cause swelling throughout the body, which may reduce the potency of insulin. Furthermore, when elements from tobacco smoke collide with oxygen in the body, this action can also cause cell destruction. Both oxidative stress and cell damage and swelling are conceivably related to the threat of hyperglycemia (Sliwinska-Mosson and Milnerowicz, 2017). High concentrations of nicotine can reduce the effectiveness of insulin. Smoking makes controlling hyperglycemia and regulating insulin levels more burdensome because smokers depend on more i3ulin to control blood glucose levels ("Cigarette Smoking: A Risk Factor for Type 2 Diabetes | FDA," n.d.).

#### Education

Greater educational attainment compared with no formal schooling was associated with a significant diabetes risk (Seiglie et al., 2020). The great educational level was remarkably linked with a better consciousnes 5 of diabetes complications. The percentage of patients with high glycemic levs was high in this study. An academic degree may not be a good prognostic for better therapeutic obedience. Regardless of the worthy importance of appropriate diet and physical activity in the control of diabetes, there was an overestimation of poor food and low physical activity. Possibly for good glycemic control, education was one of the highlights of the attachment to treatment prescriptions as a whole, especially to a dietary program and workout program for consistent effort (Al-Rasheedi, 2014).

#### Physical activity

Concerning the meaning of physical activity, it is a complete movement set up by skeletal muscle that develops energy beyond the resting level. Physical activity or exercise is frequent and constant massive muscle movement, such as walking, swimming, cycling, and jogging (Wake, 2020).

Physical activity or exercise can increase insulin activity in liver and muscle. Advance activity of insulin be allowed for 24 hours after about 20 minutes maximal exercise (Colberg et al., 2016). Intense physical exercise can decrease inflammation of pancreas and oxidative stress tissue. Action of insulin has the most pur 23 times a week for minimum 60 minutes each period during 2 months could lower blood glucose and HbA1c level (Kurniawati et al., 2020).

#### Dysli14demia

Patients with type 2 diabetes mellitus often have higher serum triglyceride levels. It should be acknowledged that these lipid changes are essential to the adjustment in lipid profile seen in obesity and the insulin resistance syndrome.

Nova and Virginia

#### **Journal of Pharmaceutical Sciences and Community** Why does the poor glycemic control ...

People with type 2 diabetes mellitus have high numbers of triglycerides, a small, dense LDL, and a decreased HDL-C level (Subramanian and Chait, 2020).

Arteriosclerotic vascular disease is the result of hyperlipidemia. Diabetes mellitus type 2 is associated with low levels of HDL, whose major role is to benefit the cholesterol discharge from cells and keep an essential balance of component lipids in the cell membranes (Kane et al., 2021).

Lipid abnormal level is usual in person with type 2 diabetes mellitus. Higher level triglycerides mostly similar with poor glycemic control in general hyperglycemia patients. Points 7 at associated to good HbA1c levels were lower levels of total cholesterol, LDL-C, and triglycerides (Haghighatpanah et al., 2(36)).

An abnormal lipid level is usual in people with type 2 diabetes mellitus. Higher levels of triglycerides are mostly similar to poor glycemic control in general hyperglycemia patients. Points that were associated with good HbA1c levels were lower levels of total cholesterol, LDL-C, and triglycerides (Haghighatpanah et al., 2018).

#### **Diabetic duration**

For individuals with short-term diabetes, good HbA1C levels are related to a reduced risk of death. Good glycemic control may be advantageous in people with short periods of diabetes, whereas a less stringent target may be guaranteed with longer diabetes exposure. The duration of type 2 diabetes mellitus was clearly correlated with glycemic control (Ghouse et al., 2020).

A longer period of diabetes resentfully concerns glycemic control; it may be due to a lower insulin secretion or inadequate insulin in patients. Patients with diabetes for one decade or more were convincing to have high glycemic level variability as opposed to patients who had hyperglycemia for less than 3 years. A longer period of having a diabeter problem is one of the components that leads to poor glycemic control (Haghighatpanah et al., 2018).

#### CON 39 JSION

This study tries to answer the following research q stion: what is the association between poor glycemic control-related complications in patients with type 2 diabetes mellitus in Southeast Ala? More than 50% of research subjects show poor glycemic control in patients with type 2 diabetes mellitus in Southeast Asia (Indonesia 90%, Singapore over 50%, Malaysia 78%, Brunei Darussalam 75%, Jailand 59%, Vietnam 64%, and Laos 74%). Factors that contribute to poor glycemic control are age, BMI, hypertension, smoking activity, education levels, physical activity, dyslipidemia, and diabetic duration.

#### REFERENCES

- Afroz, A., Ali, L., Karim, M.N., Alramadan, M.J., Alam, K., Magliano, D.J., Billah, B., 2019. Glycaemic Control for People with Type 2 Diabetes Mellitus in Bangladesh - An urgent need for optimization of management plan. *Scientific Reports*, 9(1), 1–10.
- Al-Goblan, A.S., Al-Alfi, M.A., Khan, M.Z., 2014. Mechanism linking diabetes mellitus and obesity. Diabetes, Metabolic Syndrome and Obesity: Targets and Therapy, 7, 587–591.
- Al-Rasheedi, A.A.S., 2014. The Role of Educational Level in Glycemic Control among Patients with Type II Diabetes Mellitus. *International Journal of Health Sciences*, 8(2), 177–187.
- American Diabetes Association, n.d. Diagnosis | ADA [WWW Document]. URL https://diabetes.org/diabetes/a1c/diagn osis (accessed 9.11.22).
- Atlas Diabetes, IDF., 2021. South-East Asia diabetes report 2000 — 2045. [URL] https://diabetesatlas.org/data/en/regio n/7/sea.html (accessed 10.20.22).
- Bahour, N., Cortez, B., Pan, H., Shah, H., Doria, A., Mazzucato, C.A., 2022. Diabetes mellitus correlates with increased biological age as indicated by clinical biomarkers 415–427.
- Bancks, M.P., Odegaard, A.O., Koh, W.-P., Yuan, J.-M., Gross, M.D., Pereira, M.A., 2015. Glycated Hemoglobin and Incident Type 2 Diabetes in Singaporean Chinese Adults: The Singapore Chinese Health Study.
- Boye, K.S., Lage, M.J., Thieu, V., Shinde, S., Dhamija, S., Bae, J.P., 2021. Obesity and glycemic control among people with type 2 diabetes in the United States: A retrospective cohort study using insurance claims data. *Journal of Diabetes and its Complications*, 35(9), 107975.
- Briggs, J., 2017. Checklist for Systematic Reviews and Research Syntheses. The Joanna Briggs Institute,
- Chen, Y., Zhang, X.P., Yuan, J., Cai, B., Wang, X.L., Wu, X.L., Zhang, Y.H., Zhang, X.Y., Yin, T., Zhu, X.H., Gu, Y.J., Cui, S.W., Lu, Z.Q., Li, X.Y., 2018. Association of body mass index and age with incident diabetes in Chinese

Nova and Virginia

207

adults: A population-based cohort study. *BMJ Open*, 8(9), 1–9.

- Cigarette Smoking: A Risk Factor for Type 2 Diabetes | FDA [WWW Document], n.d. URL https://www.fda.gov/tobaccoproducts/health-effects-tobaccouse/cigarette-smoking-risk- factor-type-2-diabetes (accessed 3.28.23).
- Cigolle, C.T., Blaum, C.S., Lyu, C., Ha, J., Kabeto, M., Zhong, J., 2022. Associations of Age at Diagnosis and Duration of Diabetes with Morbidity and Mortality among Older Adults. JAMA Network Open, 5(9), E2232766.
- Colberg, S.R., Sigal, R.J., Yardley, J.E., Riddell, M.C., Dunstan, D.W., Dempsey, P.C., Horton, E.S., Castorino, K., Tate, D.F., 2016. Physical activity/exercise and diabetes: A position statement of the American Diabetes Association. *Diabetes Care*, 39(11), 2065– 2079.
- Deng, H., Lin, S., Yang, X., Lv, J., Luo, S., Zeng, L., Weng, J., Xu, W., 2019. Effect of baseline body mass index on glycemic control and weight change with exenatide monotherapy in Chinese drug-naïve type 2 diabetic patients. *Journal of Diabetes*, 11(7), 509–518.
- Eugenia, A.O., Sani, A.F., Susanto, H., Prajitno, J.H., 2022. Poor Glycemic Control is Correlated with Reduced Cognitive Function in Type 2 Diabetes Mellitus Patients. *Biomolecular and Health Science Journal*, 5(1), 1–5.
- Garber, A.J., Handelsman, Y., Grunberger, G., Einhorn, D., Abrahamson, M.J., Barzilay, J.I., Blonde, L., Bush, M.A., DeFronzo, R.A., Garber, J.R., Timothy Garvey, W., Hirsch, I.B., Jellinger, P.S., McGill, J.B., Mechanick, J.I., Perreault, L., Rosenblit, P.D., Samson, S., Umpierrez, G.E., 2020. American College of Endocrinology on The Comprehensive 2 Type Diabetes Management Algorithm. American Association of Clinical Endocrinology, 26(1), 107-139.
- Ghouse, J., Isaksen, J.L., Skov, M.W., Lind, B., Svendsen, J.H., Kanters, J.K., Olesen, M.S., Holst, A.G., Nielsen, J.B., 2020. Effect of diabetes duration on the relationship between glycaemic control and risk of death in older adults with type 2 diabetes. *Diabetes, Obesity and Metabolism*, 22(2), 231–242.
- Haghighatpanah, M., Nejad, A.S.M., Haghighatpanah, M., Thunga, G., Mallayasamy, S., 2018. Factors that correlate with poor glycemic control in

type 2 diabetes mellitus patients with complications. *Osong Public Health and Research Perspectives*, 9(4), 167–174.

- Haskani, N.H.M., Goh, H.P., Wee, D.V.T., Hermansyah, A., Goh, K.W., Ming, L.C., 2022. Medication Knowledge and Adherence in Type 2 Diabetes Mellitus Patients in Brunei Darussalam: A Pioneer Study in Brunei Darussalam. International Journal of Environmental Research and Public Health, 19(12), 7470.
- Ismail, A., Suddin, L., Sulong, S., Ahmed, Z., Kamaruddin, N.A., Sukor, N., 2016. Profiles and factors associated with poor glycemic control among inpatients with diabetes mellitus type 2 as a primary diagnosis in a teaching hospital. *Indian Journal of Community Medicine*, 41(3), 208–212.
- Ji, L., Chan, J.C.N., Yu, M., Yoon, K.H., Kim, S.G., Choi, S.H., Huang, C.N., Te Tu, S., Wang, C.Y., Paldánius, P.M., Sheu, W.H.H., 2021. Early combination versus initial metformin monotherapy in the management of newly diagnosed type 2 diabetes: An East Asian perspective. *Diabetes, Obesity and Metabolism*, 23(1), 3–17.
- Kaiafa, G., Veneti, S., Polychronopoulos, G., Pilalas, D., Daios, S., Kanellos, I., Didangelos, T., Pagoni, S., Savopoulos, C., 2021. Is HbA1c an ideal biomarker of well-controlled diabetes? *Postgraduate Medical Journal*, 97(1148), 380–383.
- Kane, J.P., Pullinger, C.R., Goldfine, I.D., Malloy, M.J., 2021. Dyslipidemia and diabetes mellitus: Role of lipoprotein species and interrelated pathways of lipid metabolism in diabetes mellitus. *Current Opinion in Pharmacology*, 61, 21–27.
- Klein, S., Gastaldelli, A., Yki-Järvinen, H., Scherer, P.E., 2022. Why does obesity cause diabetes? *Cell Metabolism*, 34(1), 11–20.
- Kurniawati, Y., Baridah, H.A., Kusumawati, M.D., Wabula, I., 2020. Effectiveness of Physical Exercise on the Glycemic Control of Type 2 Diabetes Mellitus Patients: A Systematic Review. Jurnal Ners, 14(3), 199–204.
- Luo, M., Lim, W.Y., Tan, C.S., Ning, Y., Chia, K.S., van Dam, R.M., Tang, W.E., Tan, N.C., Chen, R., Tai, E.S., Venkataraman, K., 2017. Longitudinal trends in HbA1c and associations with comorbidity and allcause mortality in Asian patients with type 2 diabetes: A cohort study. *Diabetes Research and Clinical Practice*, 133(August), 69–77.

Nova and Virginia

208

#### **Review Article**

- Petrie, J.R., Guzik, T.J., Touyz, R.M., 2018. Diabetes, Hypertension, and Cardiovascular Disease: Clinical Insights and Vascular Mechanisms. *Canadian Journal of Cardiology*, 34(5), 575–584.
- Puangpet, T., Pongkunakorn, T., Chulkarat, N., Bunlangjit, C., Surawit, A., Pinsawas, B., Mongkolsucharitkul, P., Mayurasakorn, K., 2022. Control and complications of diabetes in urban primary care units in Thailand: a cross-sectional study. BMC Primary Care, 23(1), 1–11.
- Roy, P.K., Jha, S.K., 2022. Assessment of factors associated with poor glycemic control among patients with Type 2 diabetes mellitus. *Journal of Diabetes and Endocrinology Association of Nepal*, 6(1), 16–23.
- Seiglie, J.A., Marcus, M.E., Ebert, C., Prodromidis, N., Geldsetzer, P., Theilmann, M., Agoudavi, K., Andall- Brereton, G., Aryal, K.K., Bicaba, B.W., Bovet, P., Brian, G., Dorobantu, M., Gathecha, G., Gurung, M.S., Guwatudde, D., Msaidié, M., Houehanou, C., Houinato, D., Jorgensen, J.M.A., Kagaruki, G.B., Karki, K.B., Labadarios, D., Martins, J.S., Mayige, M.T., Wong-McClure, R., Mwangi, J.K., Mwalim, O., Norov, B., Quesnel-Crooks, S., Silver, B.K., Sturua, L., Tsabedze, L., Wesseh, C.S., Stokes, A., Atun, R., Davies, J.I., Vollmer, S., Bärnighausen, T.W., Jaacks, L.M., Meigs, J.B., Wexler, D.J., Manne-Goehler, J., 2020. Diabetes prevalence and its relationship with education, wealth, and BMI in 29 low- And middle-income countries. Diabetes Care, 43(4), 767-775.
- Shamshirgaran, S.M., Mamaghanian, A., Aliasgarzadeh, A., Aiminisani, N., Iranparvar-Alamdari, M., Ataie, J., 2017. Age differences in diabetes-related complications and glycemic control. BMC Endocrine Disorders, 17(1).
- Sliwinska-Mosson, M., Milnerowicz, H., 2017. The impact of smoking on the development of diabetes and its complications. *Diabetes and Vascular Disease Research*, 14(4), 265–276.
- Subramanian, S., Chait, A., 2020. Dyslipidemia in Diabetes. Encyclopedia of Endocrine Diseases, 186–198.
- Thuy, L.Q., Thi Phuong Nam, H., Thi Ha An, T., Van San, B., Nguyen Ngoc, T., Hong Trung, L., Huy Tan, P., Hoang Thanh, N., 2021.
  Factors Associated with Glycaemic Control among Diabetic Patients Managed

at an Urban Hospital in Hanoi, Vietnam. *Biomed. Res. Int.*, 2021, 8886904.

- Vonglokham, M., Kounnavong, S., Sychareun, V., Pengpid, S., Peltzer, K., 2019. Prevalence and social and health determinants of prediabetes and diabetes among adults in Laos: a cross-sectional national population- based survey, 2013. Trop. Med. Int. Health, 24(1), 65-72.
- Wake, A.D., 2020. Antidiabetic effects of physical activity: How it helps to control type 2 diabetes. *Diabetes, Metabolic Syndrome* and Obesity, 13, 2909–2923.
- Yan, Q., Sun, D., Li, X., Chen, G., Zheng, Q., Li, L., Gu, C., Feng, B., 2016. Association of blood glucose level and hypertension in Elderly Chinese Subjects: A community-based study. *BMC Endocrine Disorders*, 16(1), 1– 8.
- Yang, D., Yang, Y., Li, Y., Han, R., 2019. Physical Exercise as Therapy for Type 2 Diabetes Mellitus: From Mechanism to Orientation. *Annals of Nutrition and Metabolism*, 74(4), 313–321.
- Yang, J.J., Yu, D., Wen, W., Saito, E., Rahman, S., Shu, X.O., Chen, Y., Gupta, P.C., Gu, D., Tsugane, S., Xiang, Y.B., Gao, Y.T., Yuan, J.M., Tamakoshi, A., Irie, F., Sadakane, A., Tomata, Y., Kanemura, S., Tsuji, I., Matsuo, K., Nagata, C., Chen, C.J., Koh, W.P., Shin, M.H., Park, S.K., Wu, P.E., Qiao, Y.L., Pednekar, M.S., He, J., Sawada, N., Li, H.L., Gao, J., Cai, H., Wang, R., Sairenchi, T., Grant, E., Sugawara, Y., Zhang, S., Ito, H., Wada, K., Shen, C.Y., Pan, W.H., Ahn, Y.O., You, S.L., Fan, J.H., Yoo, K.Y., Ashan, H., Chia, K.S., Boffetta, P., Inoue, M., Kang, D., Potter, J.D., Zheng, W., 2019. Association of Diabetes with All-Cause and Cause-Specific Mortality in Asia: A Pooled Analysis of More Than 1 million Participants. JAMA Network Open, 2(4), e192696.
- Yosef, T., Nureye, D., Tekalign, E., 2021. Poor glycemic control and its contributing factors among type 2 diabetes patients at adama hospital medical college in east Ethiopia. *Diabetes, Metabolic Syndrome and Obesity: Targets and Therapy*, 14, 3273–3280.

Nova and Virginia

# Why Does the Poor Glycemic Control Among Type 2 Diabetes Mellitus Patients Remain High in Southeast Asia?

ORIGIN	ALITY REPORT			
SIMILA	8% ARITY INDEX	<b>10%</b> INTERNET SOURCES	<b>14%</b> PUBLICATIONS	2% STUDENT PAPERS
PRIMAR	Y SOURCES			
1	scholar Internet Sour	works.uark.edu		1%
2	Teddy C Decade Comput	n Hariono, Dom handra, Nico Fr of Indonesian A cer-Aided Drug I al Information a	ederick et al. ' \tmosphere in Design", Journ	"A ¶ % n al of
3	<b>public4.</b> Internet Sour	pagefreezer.con	n	1%
4	Chekol Moham Teshom glycemi diabetes	aw Asmamaw M Abebe, Tadesse med Abdu Seid, e. "Frequency a c control in pations s at Jimma Medions ectional study", 1 2024	Asmamaw De Assefa Agegr nd correlates ents with type ical Centre, Et	ejenie, nehu of poor e 2 hiopia: a

5

		∎ %0
6	scholarworks.waldenu.edu Internet Source	1 %
7	"42nd EASD Annual Meeting of the European Association for the Study of Diabetes", Diabetologia, 2006 Publication	1%
8	Linong Ji, Juliana C. N. Chan, Miao Yu, Kun Ho Yoon et al. " Early combination versus initial metformin monotherapy in the management of newly diagnosed type 2 diabetes: An perspective ", Diabetes, Obesity and Metabolism, 2020 Publication	<b>1</b> %
9	Zebenay Workneh Bitew, Ayinalem Alemu, Desalegn Abebaw Jember, Erkihun Tadesse et al. "Prevalence of Glycemic Control and	1%

Publication

2023

10 Bancks, Michael P., Andrew O. Odegaard, Woon-Puay Koh, Jian-Min Yuan, Myron D. Gross, and Mark A. Pereira. "Glycated

Factors Associated With Poor Glycemic

Control: A Systematic Review and Meta-

analysis", INQUIRY: The Journal of Health

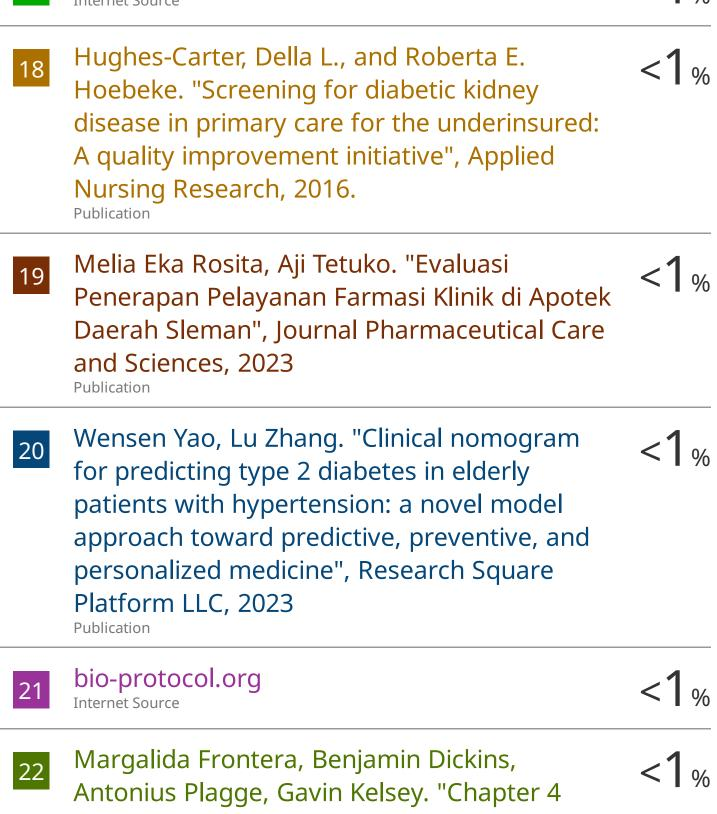
Care Organization, Provision, and Financing,

<1 %

Hemoglobin and Incident Type 2 Diabetes in Singaporean Chinese Adults: The Singapore Chinese Health Study", PLoS ONE, 2015.

Publication

11	<b>zombiedoc.com</b> Internet Source	<1%
12	Maywan Hariono, Sri H. Yuliani, Enade P. Istyastono, Florentinus D.O. Riswanto, Christophorus F. Adhipandito. "Matrix Metalloproteinase 9 (MMP9) in Wound Healing of Diabetic Foot Ulcer: Molecular Target and Structure-based Drug Design", Wound Medicine, 2018 Publication	<1%
13	Almutairi, Mohammed. "Depression, Social Relationships, and Glycemic Control among Older Adults with Diabetes", Saint Louis University, 2022 Publication	< <b>1</b> %
14	Dale, Allison. "Improving Glycemic Control for Post-orthopedic Surgery Patients with Type 2 Diabetes", Walden University, 2020 Publication	<1%
15	Submitted to Southern New Hampshire University - Continuing Education Student Paper	<1%
16	Submitted to Baylor University Student Paper	<1%



Imprinted Genes, Postnatal Adaptations and Enduring Effects on Energy Homeostasis",

<1%

17

# Springer Science and Business Media LLC, 2008 Publication

Solo Traoré, Oumar Guira, Lassané Zoungrana, Yempabou Sagna et al. "Factors Associated with Prolonged Poor Glycemic Control in Type 2 Diabetes Mellitus (T2DM) Patients Followed in the Department of Internal Medicine at the Yalgado Ouedraogo Teaching Hospital, Ouagadougou (Burkina Faso)", Open Journal of Internal Medicine, 2021 Publication

Supa Pengpid, Manithong Vonglokham, Sengchanh Kounnavong, Vanphanom Sychareun, Karl Peltzer. "The Prevalence and Social Determinants of Fruit and Vegetable Consumption and Its Associations With Noncommunicable Diseases Risk Factors Among Adults in Laos", Asia Pacific Journal of Public Health, 2019 Publication



<1%

25

researchonline.jcu.edu.au

<1 %

 Anamitra Barik, Sumit Mazumdar, Abhijit
 Chowdhury, Rajesh Kumar Rai. "Physiological and behavioral risk factors of type 2 diabetes

<1 %

# mellitus in rural India", BMJ Open Diabetes Research & Care, 2016

Publication

27	<b>jamanetwork.com</b> Internet Source	<1%
28	researchnow-admin.flinders.edu.au	<1%
29	<b>sjik.org</b> Internet Source	<1%
30	www.coursehero.com	<1%
31	www.ir.must.ac.ug	<1%
32	Chern-En Chiang, Kwo-Chang Ueng, Ting- Hsing Chao, Tsung-Hsien Lin et al. "2020 Consensus of Taiwan Society of Cardiology on the Pharmacological Management of Patients with Type 2 Diabetes and Cardiovascular Diseases", Journal of the Chinese Medical Association, 2020 Publication	<1 %
22	Jagannatha, Sushma B "Study of Serum High	<b>_1</b>

 Jagannatha, Sushma B.. "Study of Serum High Sensitivity C-Reactive Protein, Ferritin, Insulin, C-Peptide and Glycated Hemoglobin in Patients with Type 2 Diabetes Mellitus", Rajiv

< 1 %

# Gandhi University of Health Sciences (India), 2023 Publication

34

Lee, Justin L.. "Evolution of the Kukri Snake Genus Oligodon Fitzinger, 1826 (Squamata: Colubridae), With Emphases on Skull Morphology and Adaptations for Oophagy", Villanova University, 2023 Publication

<1 %

<1%

35

Luu Quang Thuy, Hoang Thi Phuong Nam, Tran Thi Ha An, Bui Van San et al. "Factors Associated with Glycaemic Control among Diabetic Patients Managed at an Urban Hospital in Hanoi, Vietnam", BioMed Research International, 2021 Publication

36 amsdottorato.unibo.it Internet Source	<1%
37 depts.washington.edu Internet Source	<1%
38 jnc.stikesmaharani.ac.id	<1%
39 web1.aup.edu.ph Internet Source	<1%
40 www.readkong.com	<1 %

41 Angelo Cignarelli, Valentina Annamaria Genchi, Rossella D'Oria, Fiorella Giordano et al. "Role of Glucose-Lowering Medications in Erectile Dysfunction", Journal of Clinical Medicine, 2021

42 Geissler, Malissa. "The Relationships of Work-Related Social Support and Self-Efficacy with Diabetes Self-Management", Grand Canyon University, 2022 Publication

<1%

<1%

- 43 Manithong Vonglokham, Sengchanh Kounnavong, Vanphanom Sychareun, Supa Pengpid, Karl Peltzer. "Prevalence and social and health determinants of pre-diabetes and diabetes among adults in Laos: a crosssectional national population-based survey, 2013", Tropical Medicine & International Health, 2018 Publication
- Najwa Hazwani Muhammad Haskani, Hui Poh Goh, Daniel Vui Teck Wee, Andi Hermansyah, Khang Wen Goh, Long Chiau Ming.
   "Medication Knowledge and Adherence in Type 2 Diabetes Mellitus Patients in Brunei Darussalam: A Pioneer Study in Brunei Darussalam", International Journal of

# Environmental Research and Public Health, 2022 Publication

45

Christine T. Cigolle, Caroline S. Blaum, Chen Lyu, Jinkyung Ha, Mohammed Kabeto, Judy Zhong. "Associations of Age at Diagnosis and Duration of Diabetes With Morbidity and Mortality Among Older Adults", JAMA Network Open, 2022 Publication

 Lazarchik, Robert. "Analysis of HbA1c, Medication Compliance, Income Subsidies, and Comorbidity in Medicare Type 2 Diabetics", Walden University, 2021 Publication

<1%

<1%

Exclude quotes	Off	Exclude matches	Off
Exclude bibliography	On		