

Search Sources Lists SciVal 7

?

Д

ΑН

①

(i)

(i)

Source details

Journal of Physics: Conference Series

Scopus coverage years: from 2005 to Present

ISSN: 1742-6588 E-ISSN: 1742-6596

Subject area: (Physics and Astronomy: General Physics and Astronomy)

Source type: Conference Proceeding

View all documents >

Set document alert

■ Save to source list Source Homepage

SJR 2020 **0.210**

CiteScore 2020

0.7

SNIP 2020 **0.464**

CiteScore

CiteScore rank & trend

Scopus content coverage

Improved CiteScore methodology

CiteScore 2020 counts the citations received in 2017-2020 to articles, reviews, conference papers, book chapters and data papers published in 2017-2020, and divides this by the number of publications published in 2017-2020. Learn more >

CiteScore 2020 ~

 $0.7 = \frac{52,411 \text{ Citations } 2017 - 2020}{72,842 \text{ Documents } 2017 - 2020}$

Calculated on 05 May, 2021

CiteScoreTracker 2021 ①


 $0.8 = \frac{72,838 \text{ Citations to date}}{96,860 \text{ Documents to date}}$

Last updated on 06 March, 2022 • Updated monthly

CiteScore rank 2020 ①

Category	Rank	Percentile	
Physics and Astronomy General Physics and Astronomy	#191/233	18th	

View CiteScore methodology > CiteScore FAQ > Add CiteScore to your site &



The teachers' mathematics literacy ability for solving uncertainty problems on a PISA adaptation test



Indexed keywords

SciVal Topics

Metrics

Funding details

Abstract

In research related to PISA, students have earned many portions as research subjects. However, research on teachers is rarely conducted. It is widely believed that there is a link between students' ability and teachers' ability. This study aimed at describing teacher's solution on PISA adaptation test. The PISA adaptation test consists of 13 questions from 4 scopes. However, this research focuses on the scope of uncertainty consisting of 3 test questions. In this study, the subjects were 7 teachers who were randomly selected from a Junior High School. This study adopted Cobb and Koeno's model of design research. The finding showed that all teachers responded correctly in the scope of uncertainty at level 2 and level 4. Moreover, the results revealed that 42,86% of teachers achieved level 5 and 28,57% teachers achieved level 6. Therefore, to improve the quality of students it is necessary to improve the quality of teachers. © 2018 Institute of Physics Publishing. All rights reserved.

Cited by 0 documents

Inform me when this document is cited in Scopus:

Set citation alert >

Related documents

The mathematics education department students' ability in mathematical literacy for uncertainty problems on PISA adaptation test

Sanjaya, F., Dewa Putu, W.P., Julie, H. (2019) Journal of Physics: Conference Series

The teacher's mathematical literacy for the change and relationship problems on the PISA adaptation test

Anggoro, A.Y., Julie, H., Sanjaya, (2018) Journal of Physics: Conference Series

The mathematics education department students' ability in mathematical literacy for the change and relationship problems on the PISA adaptation

Anggoro, A.Y., Julie, H., Sanjaya, (2019) Journal of Physics: Conference Series

View all related documents based on references

Find more related documents in Scopus based on:

Authors > Keywords >

Indexed keywords		~
SciVal Topics (1)		~
Metrics		~
Funding details		~
	Reference	es (11) View in search results format >
		kport 🗸 🖨 Print 🖾 E-mail 🗑 Save to PDF bibliography
	A T F a (7 4 <u>h</u> d	Campbell, P.F., Nishio, M., Smith, T.M., Clark, L.M., Conant, D.L., Rust, A.H., DePiper, J.N., (), Choi, Y. The relationship between teachers' mathematical content and pedagogical knowledge, teachers' perceptions, and student achievement 2014) Journal for Research in Mathematics Education, 45 (4), pp. 419-459. Cited 70 times. http://www.nctm.org/publications/archive.aspx?jrnl=jrme loi: 10.5951/jresematheduc.45.4.0419 View at Publisher
	li	ulie, H. nternational Journal of Science and Applied Science 2017) <i>Conference Series</i> , 1, p. 55. Cited 7 times.
		ulie, H., Marpaung, Y. 2012) <i>Widya Dharma</i> , p. 23. Cited 3 times.
	(Z	Assessment Framework 2012) <i>Key Competencies in Reading, Mathematics and Science</i> . Cited 3 imes. DECD Paris: OECD
	(Z 1	PISA 2012 Results: What students know and can do 2013) <i>Student Performance in Mathematics, Reading, and Science</i> . Cited .642 times. DECD Paris: OECD
		Ojose, B. 2011) <i>Journal of Mathematics Education</i> , 4, p. 89. Cited 78 times.
		Christiansen, I.B. 2006) <i>Pythagoras</i> , 64, p. 6. Cited 20 times.

	8	Stacey, K. The PISA view of mathematical literacy in Indonesia (Open Access) (2011) Journal on Mathematics Education, 2 (2), pp. 95-126. Cited 102 times.
		https://ejournal.unsri.ac.id/index.php/jme/article/view/746/200 doi: 10.22342/jme.2.2.746.95-126 View at Publisher
	9	Wijaya, A. Students' information literacy: A perspective from mathematical literacy (Open Access) (2016) Journal on Mathematics Education, 7 (2), pp. 73-82. Cited 22 times. https://ejournal.unsri.ac.id/index.php/jme/article/view/3532/1875 doi: 10.22342/jome.v7i2.3532 View at Publisher
	□ 10	Julie, H., Sanjaya, F., Anggoro, A.Y. The students' ability in the mathematical literacy for uncertainty problems on the PISA adaptation test (Open Access) (2017) AIP Conference Proceedings, 1868, art. no. 050026. Cited 5 times. http://scitation.aip.org/content/aip/proceeding/aipcp ISBN: 978-073541548-5 doi: 10.1063/1.4995153 View at Publisher
	☐ 11	Akker, Den, J.V., Gravemeijer, K., McKenney, S., Nieveen, N. Educational Design Research (2006) (New York: Taylor and Francis Group)
	© Copyright 2018 Elsevier B.V., All rights reserved.	
∠ Back to results ∠ Previous	8 of 18	3 Next >

About Scopus

What is Scopus

Content coverage

Scopus blog

Scopus API

Privacy matters

Language

日本語に切り替える

切换到简体中文

切換到繁體中文

Русский язык

Customer Service

Help

Tutorials

Contact us

ELSEVIER

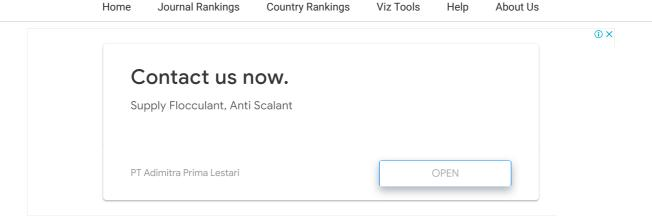
Terms and conditions $\ensuremath{\,^{\triangledown}}$ Privacy policy $\ensuremath{\,^{\triangledown}}$

Copyright © Elsevier B.V 对. All rights reserved. Scopus® is a registered trademark of Elsevier B.V.

We use cookies to help provide and enhance our service and tailor content. By continuing, you agree to the use of cookies.



Enter Journal Title, ISSN or Publisher Name



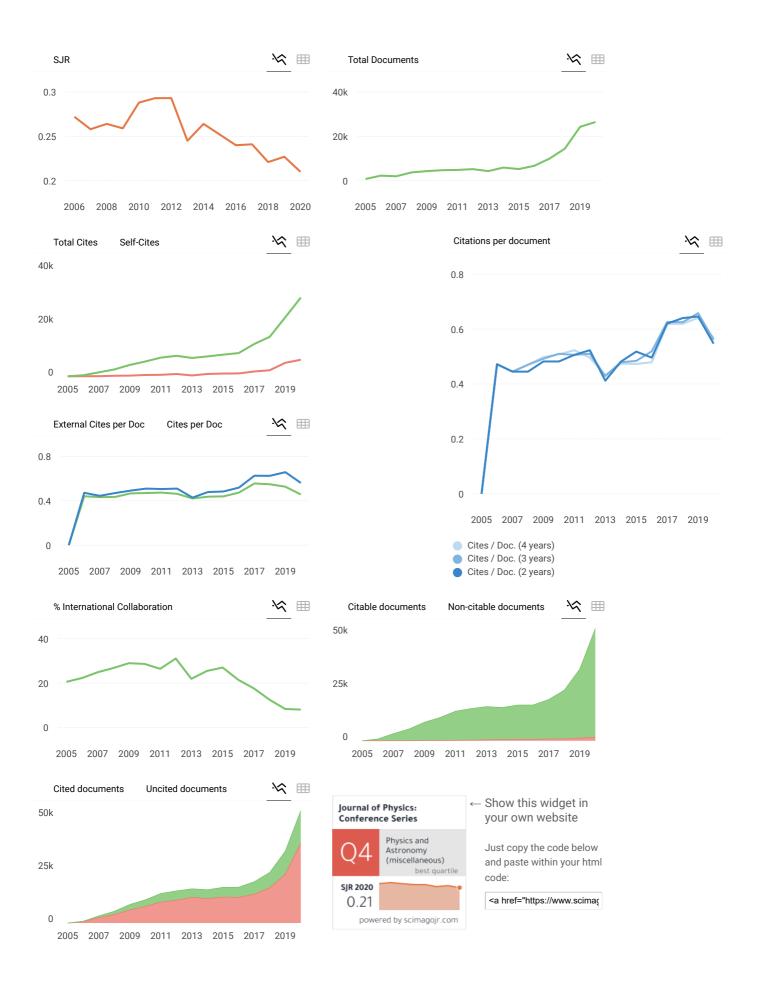
Journal of Physics: Conference Series 3

COUNTRY	SUBJECT AREA AND CATEGORY	PUBLISHER	H-INDEX	
United Kingdom Universities and research institutions in United Kingdom	Physics and Astronomy Physics and Astronomy (miscellaneous)	IOP Publishing Ltd.	85	
PUBLICATION TYPE	ISSN	COVERAGE	INFORMATION	
Conferences and Proceedings	17426588, 17426596	2005-2020	Homepage How to publish in this journal jpcs@ioppublishing.org	

SCOPE

The open access Journal of Physics: Conference Series (JPCS) provides a fast, versatile and cost-effective proceedings publication service.

 \bigcirc Join the conversation about this journal





Metrics based on Scopus® data as of April 2021

Z Zainab 4 weeks ago

hello, is the IOP Journal of Physics: Conference Series of this journal listested in scopus?

reply



Melanie Ortiz 4 weeks ago

SCImago Team

Dear Zainab, thank you very much for your comment. We suggest you consult the Scopus database directly. Keep in mind that the SJR is a static image (the update is made one time per year) of a database (Scopus) which is changing every day.

Best Regards, SCImago Team

D Dr Girisha A 1 month ago

Dear sir,

Please inform me, whether Journal of Physics: Conference Series 1767 (2021) 012011 is rated in Q3 0r Q4.

reply



Melanie Ortiz 4 weeks ago

SCImago Team

Dear Dr Girisha,

Thank you for contacting us. Please see comments below.

Best Regards, SCImago Team

N narasiman 2 months ago

Dear sir,

PAPER • OPEN ACCESS

The 6th South East Asia Design Research International Conference (6th SEA-DR IC)

To cite this article: 2018 J. Phys.: Conf. Ser. 1088 011001

View the article online for updates and enhancements.

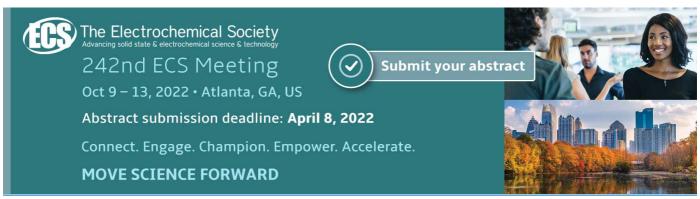
You may also like

- The condition of reef fish (family Chaetodontidae) in Krueng Raya and Ujong Pancu waters, Aceh Besar District C Octavina, M Ulfah, M R Fazillah et al.
- Geochemistry of Sulphate spring in the le Jue geothermal areas at Aceh Besar district, Indonesia

R Idroes, M Yusuf, M Alatas et al.

- Activities inhibition methanol extract Laban Leaf (Vitex pinnata) on growth of bacteria S. mutans Atcc 31987

C A Nuraskin, Marlina, R Idroes et al.



The 6th South East Asia Design Research International Conference (SEA-DR IC) 2018

R Johar¹, C Morina¹, Anwar¹, Mailizar¹, Elizar¹, C Khairunnisak¹, R C I Prahmana², W Artika¹, L Vitoria¹, L Khairi¹, S Maulina¹ and M Ulfa¹

E-mail: rahmahjohar@fkip.unsyiah.ac.id

Preface

The South East Asia Design Research (SEA-DR) as a forum of design research in collaboration with Master Program of Mathematics Education, Syiah Kuala University, organized the 6th SEA-DR conference with the theme "Inspiring students to learn: Fostering innovative teaching and learning of science, mathematics and technology".

This conference was an excellent opportunity for academics, researchers, teachers and students to share knowledge, experiences and research findings as well as to inspire the best practice of development research in the field of teaching mathematics, science, and technology.

We had four keynote speakers that were Prof. Berinderjeet Kaur, Prof. Maarten Dolk, Prof. Lilia Halim, and Dr. John Willison. We also had ten invited speakers and four keynote speakers in workshop sessions. Furthermore, there were 181 papers, including 148 oral presentation and 33 posters presentations. The 6th SEA-DR conference successfully attracted delegates from many countries. There were seven countries participating in this conference, including: Singapore, the Netherlands, Denmark, Australia, Malaysia, Brunei Darussalam, and Indonesia.

Finally, we would like to extend our gratitude for everyone involved for their contribution in the conference.

¹Syiah Kuala University, Banda Aceh, 23111, Indonesia

²Universitas Ahmad Dahlan, Jl. Pramuka Kav. 5, Yogyakarta 55161, Indonesia

Content from this work may be used under the terms of the Creative Commons Attribution 3.0 licence. Any further distribution of this work must maintain attribution to the author(s) and the title of the work, journal citation and DOI.

The Committee of 6th South East Asia Design Research International Conference (SEA-DR IC) 2018

Steering Committee

Prof. Dr. Ir. Samsul Rizal, M. Eng (Rector of Syiah Kuala University)

Prof. Dr. Djufri, M. Si (Dean of FKIP Syiah Kuala University)

Prof. Dr. Maarten Dolk

Prof. Dr. R.K Sembiring

Dr. Y. Marpaung

Prof. Dr. Zulkardi, M. I. Kom, M.Sc.

Prof. Dr. Sutarto Hadi, M.Si., M. Sc.

Prof. Dr. Dian Armanto, M.Pd, M.Sc.

Prof. Dr. Ahmad Fauzan, M.Pd, M. Sc.

Prof. Dr. Turmudi, M.Ed, M.Sc.

Dr. M. Ikhsan, M.Pd. (Head of Mathematics Education Department of Syiah Kuala Univesity)

Prof. Berinderjeet Kaur

Prof. Lilia Halim

Organizing Committee

Conference Chair : Dr. Rahmah Johar, M.Pd.

Conference Co-Chair : Dr. Anwar, M.Pd. Secretary : Dr. Mailizar, M.Ed.

Vice Secretary : Elizar, Ph.D.

Treasurer : Dr. Cut Morina Zubainur, M.Pd.

Vice Treasurer : Suhartati, M.Pd.

Scientific Committee

Scientific Committee Chair : Prof. Dr. Marwan, M. Si

Scientific Committee Member :

Prof. Maarten Dolk

Prof. Rohaida Mohd. Saat

Prof. Dr. Musri Musman, M.Sc.

Prof. Dr. Ratu Ilma Indra Putri, M.Si.

Prof. Dr. Muchlisin Z.A, M.Sc.

Prof. Dr. Adlim, M.Sc.

Prof. Dr. Ahmad Fauzan, M.Sc.

Dr. Cathy Wissehr

Dr. Wanty Widjaja

Dr. Abdul Halim Abdullah

Dr. Ariyadi Wijaya, M.Sc.

Dr. Al Jupri, M.Sc.

Dr. Tatag Yuli Eko Siswono, M.Pd.

Dr. Yenita Roza, M.Sc.

Dr. Shintia Revina, M.Sc.

Dr. Neni Mariana, M.Sc.

Dr. Rooselina Ekawati, M.Sc.

Dr. Nasrullah Idris, M.Eng.

Dr. Hongki Julie, M.Pd.

Dr. Taufik Fuadi Abidin, M.Tech.

Dr. Rully Charitas Indra Prahmana

Dr. Supriatno, M.Si. Dr. Said Munzir, M.Eng.Sc. Dr. Suhartono, M.Sc. Aysenur Alp Zarlaida Fitri, M.Sc. Veronika Fitri Rianasari, M.Sc. Meliasari., M.Sc. Zetra Hainul Putra, M.Sc. Destina Wahyu Winarti, M.Sc. Fridgo Tasman, M.Sc. Fatimatul Khikmiyah, M.Sc. Achmad Badrun Kurnia, M.Sc. Mulia Putra, M.Pd., M.Ed. Rita Novita, M.Pd. Bustang Buhari, M.Sc. Intan Kemala Sari, M.Pd.

Keynote Speakers

Prof. Berinderjeet Kaur National Institute of Education, Singapore

Prof. Maarten Dolk Utrecht University, the Netherlands

Prof. Lilia Halim University Kebangsaan Malaysia, Malaysia

Dr. John Willison the University of Adelaide, Australia

Table of contents

Volume 1088

September 2018

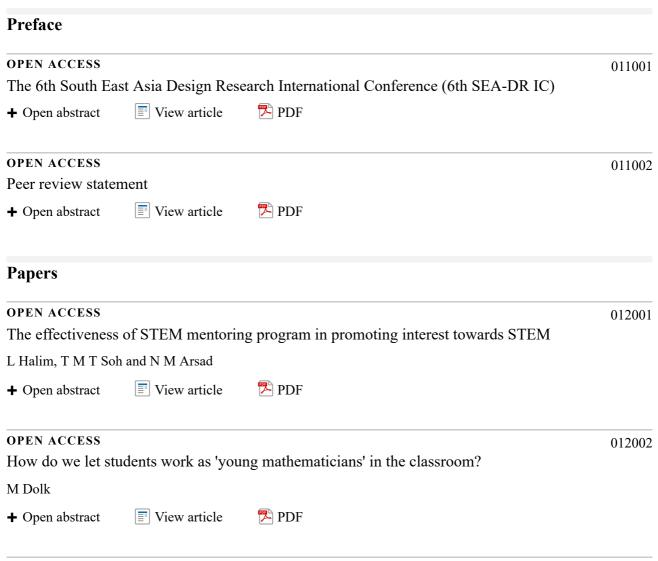
◆ Previous issue Next issue ▶

The 6th South East Asia Design Research International Conference (6th SEA-DR IC)27–28 June 2018, Banda Aceh, Indonesia

Accepted papers received: 17 August 2018

Published online: 19 October 2018

Open all abstracts



OPEN ACCESS 012003

8

OPEN ACCESS			012056
The feasibility of an high school	n Android-based p	bocketbook as mathematics learning media in senior	
M Saputra, T F Abidin	, B I Ansari and M	Hidayat	
+ Open abstract	View article	PDF	
OPEN ACCESS			012057
Integrated model in		entary school	
R Amini, Usmeldi and	Y Helsa		
+ Open abstract	View article	PDF	
OPEN ACCESS			012058
	_	entation of e-learning: Helpful or unhelpful?	
L Vitoria, M Mislinaw	_		
+ Open abstract	View article	[™] PDF	
OPEN ACCESS			012059
The development of among mathematics		explore non-routine problem solving strategies nts	
R M Bambang S, R Sa	ılasi, M Hasbi and M	/IZ Mardhiah	
+ Open abstract	View article	PDF	
OPEN ACCESS Light Emitting Dioc 21st century: A focu	` /	sential prop component for STEM education in the school level	012060
Irwandi, R Oktavia, Ra	ajibussalim, A Halin	n and Melvina	
+ Open abstract	View article	PDF	
OPEN ACCESS			012061
The ethnomathemat education	ics: exploration o	of Gayo tribe local wisdom related to mathematics	
B Yustinaningrum, Nu	rliana and E Rahma	dhani	
+ Open abstract	View article	PDF	
OPEN ACCESS The development of classroom	f teaching materia	al: Rigorous mathematical thinking in a geometry	012062
M Meilantifa and M T	Budiarto		
+ Open abstract	View article	PDF	

+ Open abstract	View article	PDF	
_		thematical problem-solving learning based on lesson	012064
,	C Bribandaka L Safit		
	C Prihandoko, J Safit		
+ Open abstract	View article	PDF	
OPEN ACCESS The impact of using skills of high school	•	cooperative learning to improve the critical thinking	012065
D Sulisworo, S Dain	nah, M Toifur and A S	Suryadi	
+ Open abstract	View article	PDF	
OPEN ACCESS The teachers' mathadaptation test	nematics literacy ab	pility for solving uncertainty problems on a PISA	012066
F Sanjaya, A Y Ang	goro, H Julie and M A	Rudhito	
+ Open abstract	View article	PDF	
	oblem Solving (LA	learning mathematics through learning model of PS) – Heuristic PDF	012067
OPEN ACCESS			012068
The improvement through mentoring		schers' Pedagogical Content Knowledge (PCK)	
T Zubaidah, R Johan	and Suparno		
+ Open abstract	View article	PDF	
	signing digital map	o using Adobe Flash CS6	012069
+ Open abstract	View article	[™] PDF	
	_	comes between discovery learning and conventional se this site you agree to our use of cookies. To find out more,	012070

0

H Nizar, R I I Putri and Zulkardi

ReDoAnggiraini, And Milonoikiaesd postkayr.

PAPER • OPEN ACCESS

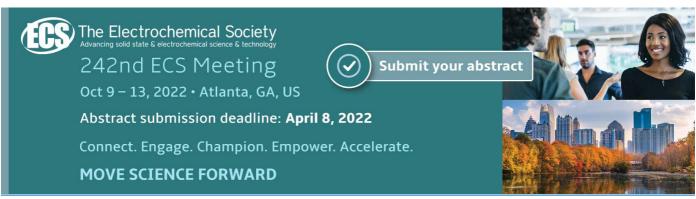
The teachers' mathematics literacy ability for solving uncertainty problems on a PISA adaptation test

To cite this article: F Sanjaya et al 2018 J. Phys.: Conf. Ser. 1088 012066

View the article online for updates and enhancements.

You may also like

- Investigating middle school students' difficulties in mathematical literacy problems level 1 and 2
 S Setiawati, T Herman and A Jupri
- Analysis of scientific literacy-based junior high school physics teaching materials readability on students increasing scientific literacy skills
- H Rusnayati, G Herviana and I M Sari
- Development of Interactive Learning
 Multimedia Using the Drill & Practice
 Model on Scientific Literacy of Junior High
 School Student
- L Lia, Zulkardi and K Wiyono



The teachers' mathematics literacy ability for solving uncertainty problems on a PISA adaptation test

F Sanjaya, A Y Anggoro, H Julie and M A Rudhito

Sanata Dharma University, Jl Affandi Tromol, Yogyakarta, 55002, Indonesia

E-mail: febi@usd.ac.id

Abstract. In research related to PISA, students have earned many portions as research subjects. However, research on teachers is rarely conducted. It is widely believed that there is a link between students' ability and teachers' ability. This study aimed at describing teacher's solution on PISA adaptation test. The PISA adaptation test consists of 13 questions from 4 scopes. However, this research focuses on the scope of uncertainty consisting of 3 test questions. In this study, the subjects were 7 teachers who were randomly selected from a Junior High School. This study adopted Cobb and Koeno's model of design research. The finding showed that all teachers responded correctly in the scope of uncertainty at level 2 and level 4. Moreover, the results revealed that 42,86% of teachers achieved level 5 and 28,57% teachers achieved level 6. Therefore, to improve the quality of students it is necessary to improve the quality of teachers.

1. Introduction

Student achievement was closely and directly related to the mathematics and pedagogical skills of elementary teachers [1, 2]. There was a significant relationship between teachers' perceptions and knowledge achieved by students [1, 2]. In this study teachers' perceptions were defined as (1) teacher paradigm in the learning process of mathematics, and (2) teacher attention to students' math skills [1, 2]. The teacher's attention to the students' mathematical skills was dependent on the teacher's mathematical knowledge [1, 2]. Based on the opinion, the ability of teachers in managing the process of learning to teach mathematics and solve mathematics problems was one of the determinants of student success in completing the PISA test. In research related to PISA, students have earned many portions as research subjects. However, research on teachers is rarely done. This study aimed to describe the Junior High School teachers' solution on PISA adaptation tests in quantity, space and shape, change and relationship, and uncertainty area, but in this paper, researchers will only describe the results of the research for teachers' solution on PISA adaptation tests in the uncertainty area [3, 4, 5].

The literacy of mathematics was the ability of the individual in understanding mathematics and applying it in daily life [6]. Using mathematical literacy, students could understand and apply the role of mathematics in the context of real life. [2, 7, 8]. According to Jan de Lange, the ability of a person to identify and understand the role of mathematics in real life, to make accurate judgments, use and involve mathematics in various ways to meet the needs of the individual as a reflective, constructive and devoted citizen called the literacy of mathematics. The following matters affect mathematical literacy skills, including: (1) the thinking and reasoning mathematically ability, (2) the argument logically ability, (3) the communicating mathematically ability, (4) the problem model ability, (5) the

Published under licence by IOP Publishing Ltd

Content from this work may be used under the terms of the Creative Commons Attribution 3.0 licence. Any further distribution of this work must maintain attribution to the author(s) and the title of the work, journal citation and DOI.

proposing and solving problem ability, (6) the representing idea ability, and (7) the using symbol and formal language ability [7, 9].

PISA problems related to students' mathematical literacy have 6 levels [3, 10]. Based on the research of Julie [10], 83.33% students achieved level 4 and 38.89% of students achieved level 5. Furthermore, this study will also look at whether there is a correspondence between the teacher's ability and these results.

2. The Research Methodology

Two of design research characteristics were process-oriented and oriented to usability [11]. A design of a test that adapted from PISA was developed by the researcher. In addition, the teacher's solution for the test was described. Therefore, this study may be classified in the design study.

One of this study aims was to describe the teachers' solution on PISA adaptation tests. The steps that researchers did in this research can be seen in the chart below.

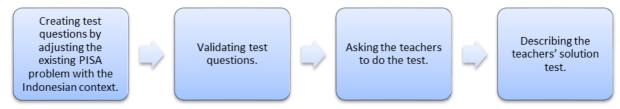


Figure 1. Research step

This test contained 13 questions, namely: (1) 3 questions for quantity, (2) 3 questions for uncertainty, (3) 3 questions for change and relationship, and (4) 4 questions for space and shape. The test was done by the teacher within 90 minutes.

This research used 7 Junior High School teachers as the subject of research in Yogyakarta and surrounding areas. The selection of schools as the subjects of this study was conducted randomly proportional, then the best teachers from each school were selected as research subjects.

3. The Results and Discussion

In this paper, the research results that would be presented were the result of the PISA adaptation test on the uncertainty area [3, 4, 5]. The research result were described as follow:

Problem 1. The charts below show information about exports from Zedland, a country that uses zeds as its currency (see Figure 2).

- a. What is the total value (in million zeds) of exports from Zedland in 1998?
 - . What is the value of fruit exported from Zedland in 2000?
 - A. 1,8 million zeds.

D. 3,4 million zeds.

B. 2,3 million zeds.

E. 3,8 million zeds.

C. 2,4 million zeds.

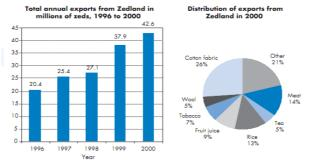


Figure 2. Distribution of exports from Zedland

Teacher's answer for problem 1a:

The total value (in million zeds) of exports from Zedland in 1998 was 27.1. There were seven teachers who made solutions like this solution. Teachers' answer as above could be categorized in level 2 math literacy skills, because they must chose the relevant information about exports in 1998 from the chart.

Teacher's answer for problem 1b:

The value of the fruit is exported from Zedland in the year $2000 = \frac{9}{100} \times 42,6 = 3,834$ million zeds \approx 3,8 million zeds. The answer was E. There were seven teachers who made solutions like this solution. Teachers' answer as above could be categorized in level 4 math literacy skills, because they must integrate different representations from chart 1 and chart 2, and then link the information that they need that were data of fruits and data export in year 2000.

Problem 2. Many scientists fear the increasing levels of CO_2 gas in Earth's atmosphere caused by climate change. The following diagram shows that the level of CO_2 emissions in 1990 (see bright bars) in some countries (or territories), emissions levels in 1998 (see dark bars), and percentage changes in emission levels between 1990 and 1998 (indicated by arrows and percentage).

- a. In the diagram, you can read that in the USA, the increase in CO_2 emission level from 1990 to 1998 was 11%. Show the calculation to demonstrate how the 11% is obtained.
- b. Mandy analysed the diagram and claimed she discovered a mistake in the percentage change in emission levels: "The percentage decrease in Germany (16%) is bigger than the percentage decrease in the whole European Union (EU total, 4%). This is not possible, since Germany is part of the EU." Do you agree with Mandy when she says this is not possible? Give an explanation to support your answer.

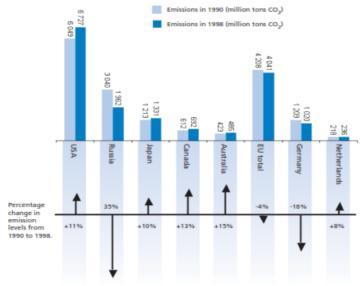


Figure 3. The level of CO2 emissions in 1990

Teachers' answer to problem 2a:

The increased CO2 emission levels from 1990 to 1998 is $=\frac{(6727-6049)}{6049} \times 100\% = \frac{678}{6045} \times 100\% = \frac{67800}{6045}\% \approx 11\%$. There were seven teachers who made solution like this solution.

Teachers' answer as above could be categorized in level 5 math literacy skills, because they must did some following action:

1) Choose data that they need that was the emission data of USA, namely: emission of CO₂ in 1990 was 6049 and emission of CO₂ in 1998 was 6727,

- 2) Choose the formula that satisfies real situation, and the percentage changing was $\frac{newdata-olddata}{olddata} \times 100\%$.
- 3) Compare and evaluate the result of the formula that they made with 11%.

Teachers' answer to problem 2b:

- 1. The teacher did not agree with Mandy opinion because he did not know the percentage of other EU member states. There was the possibility of other EU countries that percentage CO2 emission levels was more than 4%. There were two teachers who made solution like this solution.
 - Teachers' answer as above could be categorized in level 6 math literacy skills, because:
 - a. They could utilize information that was the percentage decrease in Germany was 16% and the percentage decrease in EU was 4%, to be conceptualized.
 - b. They also could formulate and communicate their thoughts precisely and in accordance with the original situation that the percentage decrease in EU was 4% not mean that all of the percentage decrease EU countries was 4%.
- 2. The teacher agrees with Mandy opinion because the percentage of all countries in the EU was 4%.
 - There was one teacher who made solution like this solution.
- 3. There was one teacher who agrees with Mandy opinion without a reason.
- 4. There were three teachers who did not answer this question.

Problem 3. In a country, a number of polls are conducted to find out support for an upcoming presidential candidate. Four newspapers conducted a poll with results as presented in Table 1.

Result of vote Information Newspaper name The poll was conducted on January 6 to 500 randomly selected Newspaper 1 36.5 % people from voting citizens. 41.0 % Newspaper 2 The poll was conducted on January 20 to 500 randomly selected people from voting citizens. Newspaper 3 The poll was conducted on January 20 to 1000 randomly 39.0 % selected people from voting citizens. Newspaper 4 The poll was conducted on January 20th to 1000 readers by 44.5 % phone

Table 1. Results of the vote for newspapers.

Which newspaper gave the best predictions about the number of voters, if the elections take place on 25 January? Give three reasons to support your answer!

Teachers' answer to problem 3:

1. The best prediction is Newspaper 3.

The reason was: (a) the poll was conducted at a time that is closer to the election time, so the owner of the voting option was assumed to be more secure with his choice and ready to make his choice, (b) the samples were more than others, then the poll results will be more valid, and (3) polls conducted on citizens who have voting rights. There were two teachers who made solution like this solution.

Table 2. Teachers' ability in the uncertainty area for the PISA adaptation test.

Problem	Teacher's achievemen t level	Reasoning	The number of teacher	Percentage
1a	Level 2	The teachers could choose the relevant information about exports in 1998 from the chart.	7	100,00%
1b	Level 4	The teachers could integrate different representations from chart 1 and chart 2, and then link the information that they need that were data of fruits and data export in 2000.	7	100,00%
2a	Level 5	 The teachers could did some following action: a. Choose data that they need that was the emission data of USA, namely: emission of CO₂ in 1990 was 6049 and emission of CO₂ in 1998 was 6727, b. Choose the formula that satisfies real situation, and the percentage changing was newdata-olddata/olddata × 100%, c. Compare and evaluate the result of the formula that they made with 11%. 	6	85,71%
	Could not answer		1	14,29%
2b	Level 6	 The teachers could did some following action: a. They could utilize information that was the percentage decrease in Germany was 16% and the percentage decrease in EU was 4%, to be conceptualized. b. They also could formulate and communicate their thoughts precisely and in accordance with the original situation that the percentage decrease in EU was 4% not mean that all of percentage decrease EU countries was 4%. 	2	28,57%
	Could not be leveled		2	28,57%
	Could not answer		3	42,86%
3	Level 5	 The teachers could did some following action: a. Develop models and specifying assumptions for complex situations b. Choose, compare, and evaluate problem solving strategies for complex problems related to the models. 	3	42,86%
	Could not be leveled		4	57,14%

2. The best prediction is Newspaper 3.

The reason was: (a) respondents were selected at random, (2) more respondents, and (3) respondents were selected from citizens who have voting rights. There was one teacher who made solution like this solution. Teachers' answer as above could be categorized in level 6 math literacy skills, because the teachers were able to do the following activities:

- a. Develop models and specifying assumptions for complex situations
- b. Choose, compare, and evaluate problem solving strategies for complex problems related to the models.
- 3. The best prediction was Newspaper 4.

The reason was: (a) the result was the largest percentage, (b) the polling time was close to election time, and (c) the number of respondents taken more than newspapers 1 and 2. There were four teachers who made solution like this solution.

Table 2 summarizes the results obtained by the teacher. From the table, it can be seen that the teachers have been able to reach level 2 and level 4. Some teachers have been able to reach level 5 and 6, but not all teachers were able to achieve it. Based on the research of Julie [10], 83.33% students achieved level 4 and 38.89% of students achieved level 5. These results correspond to the results of this research, that were 100,00% of teachers achieved level 4 and 42,86% of teachers achieved level 5. Therefore, to improve the quality of students it is necessary to improve the quality of teachers.

4. Conclusions

From the above explanation, it can be concluded that all teachers could solve one level 2 and one level 4 uncertainty problems. One of the seven teachers has not been able to complete a first level 5 uncertainty problem. Four of the seven teachers have not been able to complete the second level 5 uncertainty problems. Five of the teachers have not been able to complete an uncertainty problem for level 6. This means the teachers were still having difficulties with the PISA problems level 5 and level 6. Therefore, the quality of teachers needs to be improved in order to be able to assist students to reach the maximum level in PISA.

Acknowledgments

Our thanks to the Ministry of the Research, Technology and Higher Education has been funding this research so we could finish this research and present this publication through Penelitian Strategis Nasional Institusi 2018 grant distributed through the Sanata University Dharma.

References

- [1] Campbell, Patricia F, et. all. 2014 Journal for Research in Mathematics Education 45 419
- [2] Julie H 2017 International Journal of Science and Applied Science: Conference Series 1 55
- [3] Julie H, and Marpaung Y 2012 Widya Dharma 23
- [4] OECD 2012 Assessment Framework. Key Competencies in Reading, Mathematics and Science (Paris: OECD)
- [5] OECD 2013 PISA 2012 Results: What students know and can do. Student Performance in mathematics, reading, and science (Paris: OECD)
- [6] Ojose, B 2011 Journal of Mathematics Education 4 89
- [7] Christiansen, I B 2006 Pythagoras 64 6
- [8] Stacey K 2011 Journal Mathematics Education 2 95
- [9] Wijaya A 2016 IndoMS Journal Mathematics Education 7 73
- [10] Julie H, Sanjaya F and Anggoro A Y 2017 AIP Conf Proc **1868** 050026
- [11] Akker, Den J V, Gravemeijer K, McKenney S, and Nieveen N 2006 Educational Design Research (New York: Taylor and Francis Group)



AWARDED TO

HONGKI JULIE

PRESENTER

IN THE 6th SOUTH EAST ASIA DESIGN RESEARCH INTERNATIONAL CONFERENCE 27th - 28th June 2018, Syiah Kuala University

Banda Aceh, Indonesia

Rector of Syiah Kuala University

rof. Dr. Ir. Samsul Rizal, MEng. NIP. 196208081988031003

Head of Organizing Committee

MP. 197011171998032002 Dr. Rahmah Johar, M.Pd.



SOUTH EAST ASIA DESIGN RESEARCH

INTERNATIONAL CONFERENCE













